

2022-12-20

PRESS RELEASE

NBB.Stat General information Links: Infographics

Monthly consumer survey - December 2022

Recovery of consumer confidence confirmed in December

- . At 7 points, the upturn observed this month is even more pronounced than last month's. The indicator is thus back to its level of this past spring but still well below its long-term average.
- Renewed optimism is apparent in all components of the indicator.

The prospect of wage indexation, which will occur next month for many households, a drop in fuel prices and the payment of energy subsidies are boosting the confidence of households.

Thus, the general economic outlook is perceived more favourably for the third consecutive month. Fears of a further rise in unemployment have also diminished significantly, for the first time since May.

On a personal level, households' expectations regarding their financial situation have improved as well and their saving intentions have strengthened.

Consumer confidence indicators

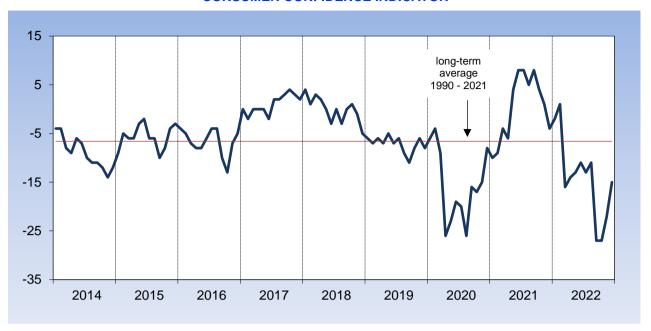
		Expectations for the next twelve months				Consumer
		Economic situation in Belgium	Unemployment in Belgium ¹	Financial situation of households	Savings of households	confidence indicator
2021	December	-16	12	0	12	-4
2022	January	-12	6	-3	10	-2
	February	-11	-4	-5	17	1
	March	-47	8	-14	7	-16
	April	-38	15	-10	8	-14
	May	-35	10	-9	4	-13
	June	-31	12	-8	7	-11
	July	-37	12	-7	6	-13
	August	-32	16	-8	11	-11
	September	-49	36	-18	-5	-27
	October	-42	36	-17	-11	-27
	November	-32	38	-10	-7	-22
	December	-25	29	-6	2	-15

Regarding unemployment expectations, a rise indicates a deterioration while a decline indicates an improvement. Source: National Bank of Belgium.

boulevard de Berlaimont 14 phone + 32 2 221 46 28 Company's number: 0203.201.340 RLP Brussels

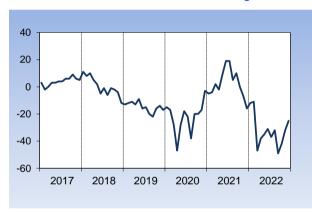
www.nbb.be

CONSUMER CONFIDENCE INDICATOR



Expectations for the next twelve months

General economic situation in Belgium



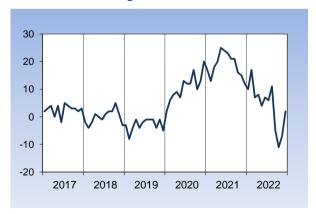
Unemployment in Belgium¹



Financial situation of households



Savings of households



¹ Regarding unemployment expectations, a rise indicates a deterioration while a decline indicates an improvement.